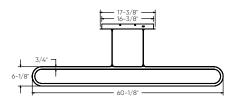
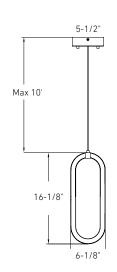


Model	Size	Watts	Delivered lumens	CRI	Color °T	Voltage
FPD60-CC	60"	50 W	1700 lm	90	2700, 3000, 3500,	120 V
FPD-CC	16"	24 W	820 lm		4000, 5000 K	
FPDC3-CC	16-3/8"/3 lights	40 W	1400 lm			
FDB-CC	16"	40 W	1350 lm			

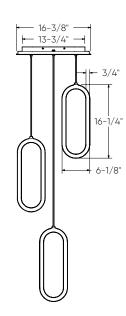
FPD60-CC



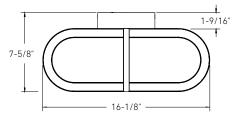








FDB-CC



Specifications

Pendant height adjustable up to 10 feet Switch-selectable CCT Integrated dimmable driver Canopy mount on 4" octagon junction box 5-year warranty

Finish



Note

Other color temperatures, finishes, and voltage options are available but may require minimum order quantities (MOQs) and longer lead times. Please contact your DALS representative for more information.