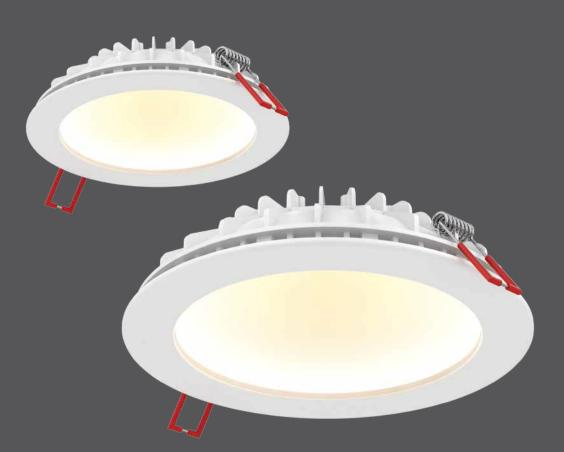
# Indirect panel







Model	Size	Watts	Delivered lumens	LED lumens	CRI	Color °T	Voltage
IND4-DW	4"	9 W	500 lm	975 lm	80	3000 K - 2200 K	120 V
IND6-DW	6"	12 W	750 lm	1500 lm	80	3000 K - 2200 K	120 V

#### Specifications

Every fixture includes a junction box with integrated dimmable driver Can be daisy chained Over 50,000 hours of service life Dim-to-warm technology, dims from 3000 K to 2200 K to mimic incandescent light Smooth 360° wide spread Minimal heat emission Dome reflector 110° beam spread Indirect lighting design with glare reduction Aluminum construction IC certification (suitable for direct contact with insulation) Air-tight certified as per ASTM E283-04 Suitable for damp locations Refer to website for dimmer compatibility 5-year warranty

### Finish

O WH White

#### Accessories

#### **RFP-UNI**

Universal rough-in plate

# RFP-46

Rough-in plate for 4" and 6" models

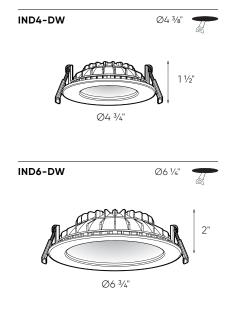
## Order example

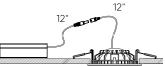
## IND4-DW-WH

Indirect 4" recessed fixture with variable CCT through dimming between 3000 K and 2200 K in a white finish

#### Note

Other Color °T and Finishes available, but may require MOQ's and longer lead times. Please contact your DALS representative for more information.





5-1/16" x 3" x 1-5/16"

